

COoperative Satellite navigation for MEteo-marine MOdelling and Services



COSMEMOS

"Many a little makes a mickle"

the cooperative data collection for data assimilation, i.e. how to accumulate small pieces of information without wasting them

Riccardo Benedetti



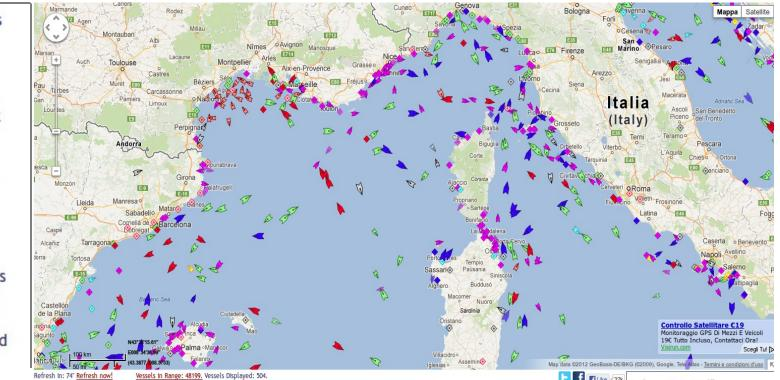


LaMMA Meteo-marine data from a (potential) collaborative fleet

From **AIS** data visualized by Marinetraffic.com: **All vessels**, on 28 August 2012 at about 16:00 (local time) Total number of vessels in the scene: **504**







On board sensors for: temperature (air and sea water), pressure, wind speed and direction, position (GNSS), humidity ...





Cooperative data features

- Nearly continuous sampling
- > Sea coverage
- Large amount of data
- Observations from heterogeneous not calibrated instruments
- Fragmentary character of information

Data assimilation perspective

- Not a problem
- **Added value**
- Not a problem
- Problem: a quantitative (not so large) observation error is required
- Problem: combination of many pieces of information from different sources

No information can be wasted, all the information has to be elaborated





The old Scottish proverb is clear when applied to money (additive quantity):



It should be also valid for the pieces of information: the evidence from a large number of observations is expected to be stronger than that from any single experiment.

"Molti indizi fanno una prova" ("many clues make a proof")...

But how to combine evidence from different sources? Intuition and common sense are not enough...

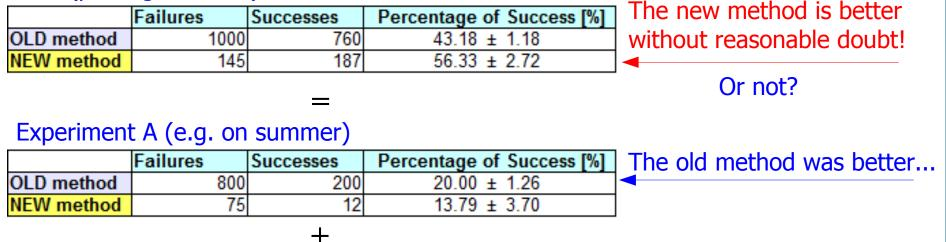


LaMMA ^A naive approach (or fraud) with disastrous consequences

Example - Ship routing: NEW method versus OLD method comparison.

A+B (pooling the data)

CONSORZIO



Experiment B (e.g. on autumn)

	Failures	Successes	Percentage of Success [%]	The old method was better
OLD method	200	560	73.68 ± 1.60	
NEW method	70	175	71.43 ± 2.89	

What is going wrong in pooling A and B data?





LaMMA ^A naive approach (or fraud) with disastrous consequences

 $R_{1:T} = \{R_1, R_2, \dots, R_T\}$ time series of results (failure=0/success=1) for the method under test S = number of successes in $R_{1:T}$

 S_q = "the probability of success for the method under test is q" I = prior information (i.e. before the test results are known)



 $p(S_a|R_{1:T}I)$

-aMMA How to make the analysis sensible to the data sequence

"*I beseech you, in the bowels of Christ, think it possible that you may be mistaken*" Oliver Cromwell to the synod of the Church of Scotland – 1650

According to the "Cromwell principle" we have to consider the possibility that:

E ="An extra factor changing in unknown way the probability q of success is present" $p(S_q|R_{1:t}EI) = p(S_q|I)$ (uniform distribution)

$$\begin{split} p(S_{q}|R_{1:t+1}I) &\propto p(S_{q}|R_{1:t}I) \, p(R_{t+1}|S_{q}I) = \\ &= [p(S_{q}E|R_{1:t}I) + p(S_{q}\overline{E}|R_{1:t}I)] \, p(R_{t+1}|S_{q}I) = \\ [p(E|R_{1:t}I) \, p(S_{q}|R_{1:t}EI) + p(\overline{E}|R_{1:t}I) \, p(S_{q}|R_{1:t}\overline{E}I)] \, p(R_{t+1}|S_{q}I) \\ f \quad p(S_{q}|I) \quad (1-f) \\ \hline Recursive formula: \\ p(S_{q}|R_{1:t+1}I) &\propto [f \, p(S_{q}|I) + (1-f) \, p(S_{q}|R_{1:t}I)] \, p(R_{t+1}|S_{q}I) \end{split}$$

For f=0 we get the previous binomial distribution, but even for low values of f...

CONSORZIO



CONSORZIO A probability distributions "race": the winner is... LaMMA Old method in blu t oldB=760 t newB=245 f=0.001 35 New method in red 30 dB=760 t_newB=245 f=0 25 p(S_q|R_{1:t}) 20 15 10 5 0 0.3 0.6 0.8 0.9 0 0.1 0.2 0.4 0.5 0.7 1 probability of success q Two completely different final 0 0.1 0.2 0.3 0.4 0.5 0.6 0.7 0.8 0.9 results and sensitivities to data! probability of success q



Livorno - 23.10.2013



Some complications for the cooperative data:

- **1.** No binary results, all the instrument responses are possible
- 2. The extra factor to be considered is the possible instrument malfunctioning
- 3. The prior to be used for the observations is given by the forecast values, never uniformly distributed
- 4. The computational effort to manage probability distributions instead of single values is severe (in some cases prohibitive)
- 5. In operational conditions the available time for all the elaboration is short (a few hours)
- Anyway the rules of Probability Theory and Inference remain the right tools to manage information in a logically consistent manner



 \tilde{y} ="the measure result for the measurand Y is \tilde{y} " y="within a dy y is the actual value of the measurand Y" C="the instrument measuring Y works correctly" (functioning) \bar{C} ="the instrument measuring Y does not work correctly" (malfunctioning)

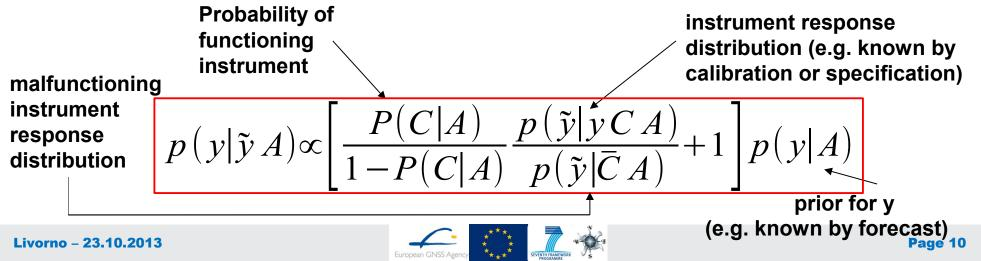
Goal: find a computable expression for the probability density $p(y|\tilde{y}A)$, where A denotes all the available auxiliary information (instrument features, measure time and location, climatology, etc.)

$$p(y|\tilde{y}A) = p(yC|\tilde{y}A) + p(y\bar{C}|\tilde{y}A) \quad \square$$

CONSORZIO

_aMMA

by product rule and Hp1: $p(y|CA) = p(y|A) = p(y|\overline{C}A)$ Hp2: $p(\tilde{y}|y\overline{C}A) = p(\tilde{y}|\overline{C}A)$



Uncertainty estimation for cooperative data

$$p(y|\tilde{y}A) \propto \left[\frac{P(C|A)}{1 - P(C|A)} \frac{p(\tilde{y}|yCA)}{p(\tilde{y}|\bar{C}A)} + 1\right] p(y|A)$$

Some nice (and useful) properties of this formula:

 \odot It automatically collapses to the prior p(y|A) when the instrument is almost surely broken, i.e. $P(C|A) \rightarrow 0$, and to the usual posterior probability when it surely works correctly, i.e. $P(C|A) \rightarrow 1$

☺ It weights properly any intermediate case, allowing the exploitation of each single result and avoiding the necessity of rejecting it when the probability of malfunctioning exceeds some arbitrary threshold

 \odot For any P(C|A) it automatically tends to the prior when the measure result is largely implausible

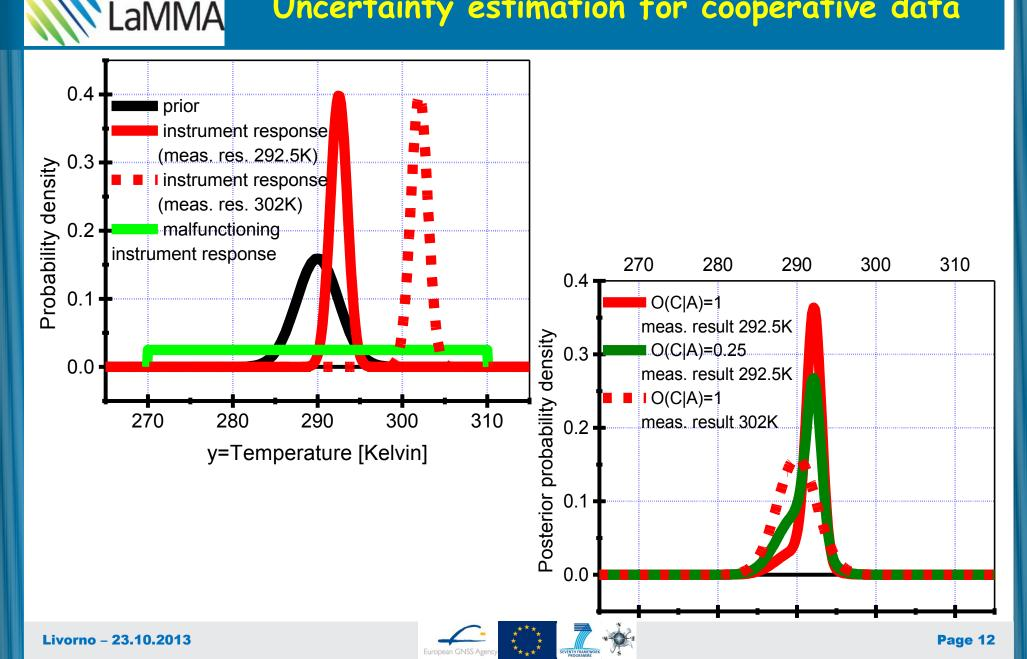
 \odot It easily accounts for possible malfunctioning warning flags (e.g. $\tilde{y} = -9999$), simply assigning zero value to $p(\tilde{y}=flag|yCA)$ (or very a large value to the malfunctioning instrument response)

CONSORZIO

_aMMA



Uncertainty estimation for cooperative data



CONSORZIO





"To make a mickle from many a little, save your money and don't waste the collected data!"

Thank you for your attention



